

ACETAL RESIN

Common features of Delrin® acetal resins include mechanical and physical properties such as high mechanical strength and rigidity, excellent fatigue and impact resistance, as well as resistance to moisture, gasoline, lubricants, solvents, and many other neutral chemicals. Delrin® acetal resins also have excellent dimensional stability and good electrical insulating characteristics. They are naturally resilient, self-lubricating, and available in a variety of colors and speciality grades.

Delrin® acetal resin typically is used in demanding applications in the automotive, domestic appliances, sports, industrial engineering, electronics, and consumer goods industries.

Delrin® 500P is a general purpose medium viscosity acetal homopolymer for injection molding. It has improved processing thermal stability, a good combination of mechanical properties, and low VOC emissions.

Product information

Resin Identification	POM		ISO 1043
Part Marking Code	>POM<		ISO 11469
Rheological properties			
Melt volume-flow rate	13	cm ³ /10min	ISO 1133
Melt mass-flow rate	15	g/10min	ISO 1133
Temperature	190	°C	ISO 1133
Load	2.16	kg	ISO 1133
Melt mass-flow rate, Temperature	190	°C	ISO 1133
Melt mass-flow rate, Load	2.16	kg	ISO 1133
Moulding shrinkage, parallel	2.0	%	ISO 294-4, 2577
Moulding shrinkage, normal	1.9	%	ISO 294-4, 2577
Typical mechanical properties			
Tensile Modulus	3100	MPa	ISO 527-1/-2
Yield stress	71	MPa	ISO 527-1/-2
Yield strain	17	%	ISO 527-1/-2
Nominal strain at break	30	%	ISO 527-1/-2
Flexural Modulus	3000	MPa	ISO 178
Flexural Stress at 3.5%	80	MPa	ISO 178
Tensile creep modulus, 1h	2800	MPa	ISO 899-1
Tensile creep modulus, 1000h	1600	MPa	ISO 899-1
Charpy impact strength, 23°C	300	kJ/m²	ISO 179/1eU
Charpy impact strength, -30°C	280	kJ/m²	ISO 179/1eU
Charpy notched impact strength, 23°C	9	kJ/m²	ISO 179/1eA
Charpy notched impact strength, -30°C	8	kJ/m²	ISO 179/1eA
Charpy notched impact strength, -40°C	8	kJ/m²	ISO 179/1eA
Puncture - maximum force, 23°C	2000	N	ISO 6603-2
Puncture energy, 23°C	3	J	ISO 6603-2
Izod notched impact strength, 23°C	9	kJ/m²	ISO 180/1A
Izod notched impact strength, -30°C	8	kJ/m²	ISO 180/1A

Printed: 2024-03-06 Page: 1 of 14



ISO 180/1U

UL 746B

UL 746B

UL 746B

UL 746B

ISO 11359-1/-2

Delrin® 500P NC010

ACETAL RESIN

Izod impact strength, 23°C

1204 11119401 04 011941, 20 0		110/111	100 100/10
Izod impact strength, -30°C	250	kJ/m²	ISO 180/1U
Hardness, Rockwell, M-scale	92		ISO 2039-2
Hardness, Rockwell, R-scale	120		ISO 2039-2
Ball indentation hardness, H 358/30	192	MPa	ISO 2039-1
Ball indentation hardness, H 961/30	170	MPa	ISO 2039-1
Poisson's ratio	0.37		
Thermal properties			
Melting temperature, 10°C/min	178	°C	ISO 11357-1/-3
Temp. of deflection under load, 1.8 MPa	93	°C	ISO 75-1/-2
Temp. of deflection under load, 1.8 MPa, annealed	110	°C	ISO 75-1/-2
Temp. of deflection under load, 0.45 MPa	160	°C	ISO 75-1/-2
Vicat softening temperature, 50°C/h, 50N	155	°C	ISO 306
Ball pressure test	165	°C	IEC 60695-10-2
Coeff. of linear therm. expansion, parallel	100	E-6/K	ISO 11359-1/-2
Coeff. of linear therm. expansion, normal	100	E-6/K	ISO 11359-1/-2
Thermal conductivity of melt	0.24	W/(m K)	ISO 22007-2
Eff. thermal diffusivity	9E-8	m²/s	
RTI, electrical, 0.75mm	50	°C	UL 746B
RTI, electrical, 1.5mm	110	°C	UL 746B
RTI, electrical, 3mm	110	°C	UL 746B
RTI, impact, 0.75mm	50	°C	UL 746B
RTI, impact, 1.5mm	85	°C	UL 746B

280 kJ/m²

90 °C

50 °C

90 °C

95 °C

available

Flammability

TGA curve

RTI, impact, 3mm

RTI, strength, 0.75mm

RTI, strength, 1.5mm

RTI, strength, 3mm

Burning Behav. at 1.5mm nom. thickn.	НВ	class	IEC 60695-11-10
Thickness tested	1.5	mm	IEC 60695-11-10
UL recognition	yes		UL 94
Burning Behav. at thickness h	HB	class	IEC 60695-11-10
Thickness tested	8.0	mm	IEC 60695-11-10
UL recognition	yes		UL 94
Oxygen index	22	%	ISO 4589-1/-2
Glow Wire Flammability Index, 1mm	550	°C	IEC 60695-2-12
Glow Wire Flammability Index, 2mm	550	°C	IEC 60695-2-12
Glow Wire Flammability Index, 3mm	550	°C	IEC 60695-2-12
FMVSS Class	В		ISO 3795 (FMVSS
			302)
Burning rate, Thickness 1 mm	20	mm/min	ISO 3795 (FMVSS
			302)

Printed: 2024-03-06 Page: 2 of 14



ACETAL RESIN

Electrical properties

Relative permittivity, 100Hz	3.8		IEC 62631-2-1
Relative permittivity, 1MHz	3.8		IEC 62631-2-1
Dissipation factor, 100Hz	90	E-4	IEC 62631-2-1
Dissipation factor, 1MHz	90	E-4	IEC 62631-2-1
Volume resistivity	2E12	Ohm.m	IEC 62631-3-1
Surface resistivity	4E14	Ohm	IEC 62631-3-2
Electric strength	44	kV/mm	IEC 60243-1
Comparative tracking index	600		IEC 60112
Relative permittivity, printed circuits and boards, 2.5 GHz	3.1		IEC 61189-2-721
Dissipation factor, printed circuits and boards, 2.5 GHz	430	E-4	IEC 61189-2-721

Other properties

Humidity absorption, 2mm	0.2 %	Sim. to ISO 62
Water absorption, 2mm	1.3 %	Sim. to ISO 62
Density	1420 kg/m³	ISO 1183
Density of melt	1190 kg/m³	

VDA Properties

Emissions	<8 mg/kg	VDA 275
Fogging, F-value (refraction)	90 %	ISO 6452
Fogging, G-value (condensate)	0.35 mg	ISO 6452

Injection

Drying Recommended	yes	
Drying Temperature	80	°C
Drying Time, Dehumidified Dryer	2 - 4	h
Processing Moisture Content	≤0.2	%
Melt Temperature Optimum	215	°C
Min. melt temperature	210	°C
Max. melt temperature	220	°C
Max. screw tangential speed	0.3	m/s
Mold Temperature Optimum	90	°C
Min. mould temperature	80	°C
Max. mould temperature	100	°C
Hold pressure range	80 - 100	MPa
Hold pressure time	8	s/mm
Annealing time, optional	30	min/mm
Annealing temperature	160	°C

Printed: 2024-03-06 Page: 3 of 14



ACETAL RESIN

Characteristics

Additives Release agent

Additional information

Injection molding

Drying is recommended, but not necessary for newly opened packaging stored in a dry location.

Follow the drying guidelines above in the following cases:

- · If moisture is above the Processing Moisture Content recommendation,
- · When a resin container is damaged,
- \cdot $\,$ When the material is not properly stored in a dry place at room temperature, or

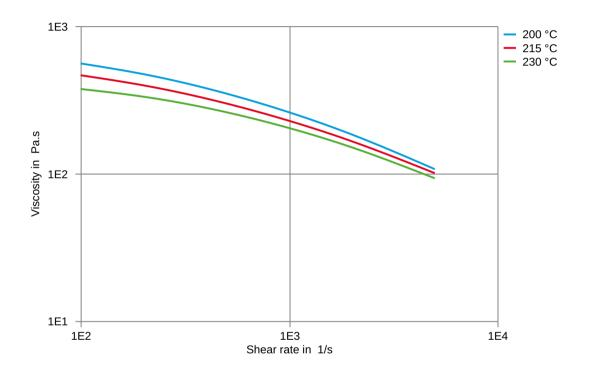
· When packaging stays open for a significant time.

Printed: 2024-03-06 Page: 4 of 14



ACETAL RESIN

Viscosity-shear rate

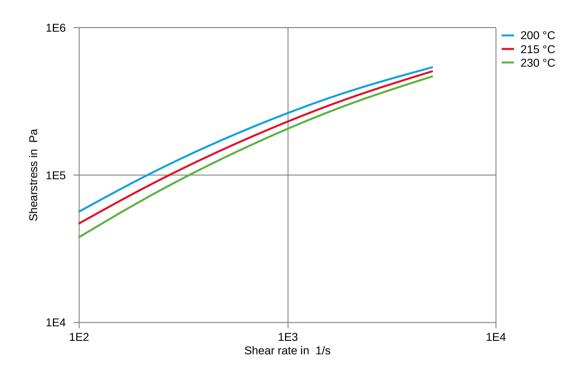


Printed: 2024-03-06 Page: 5 of 14



ACETAL RESIN

Shearstress-shear rate

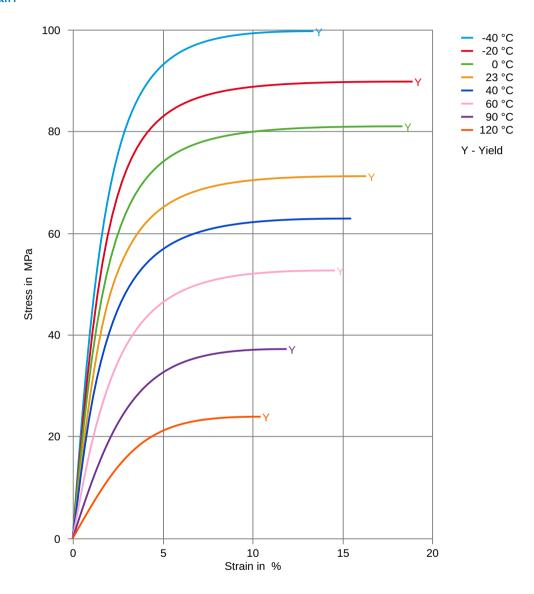


Printed: 2024-03-06 Page: 6 of 14



ACETAL RESIN

Stress-strain

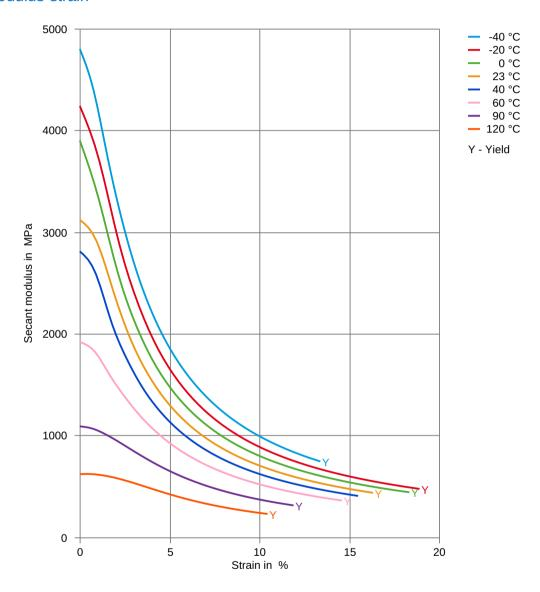


Printed: 2024-03-06 Page: 7 of 14



ACETAL RESIN

Secant modulus-strain

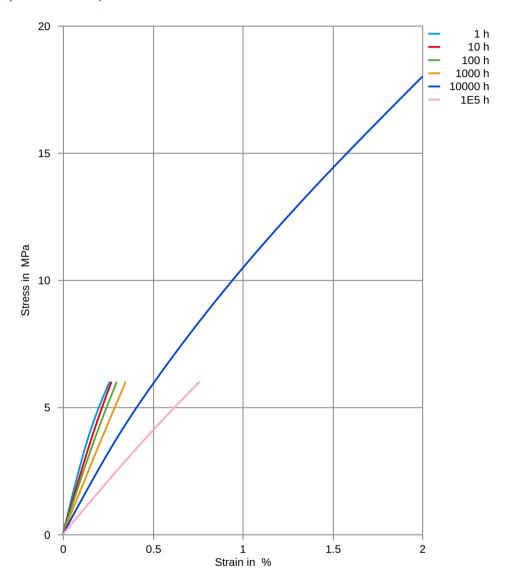


Printed: 2024-03-06 Page: 8 of 14



ACETAL RESIN

Stress-strain (isochronous) 23°C

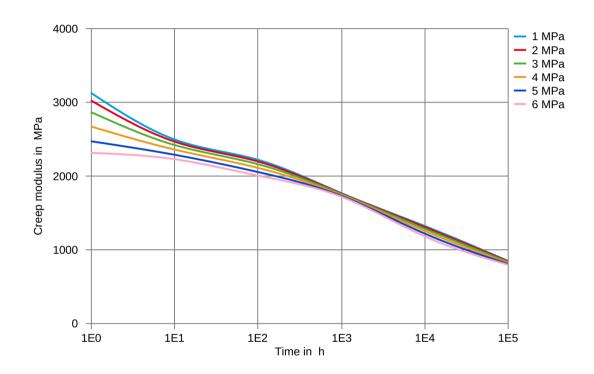


Printed: 2024-03-06 Page: 9 of 14



ACETAL RESIN

Creep modulus-time 23°C

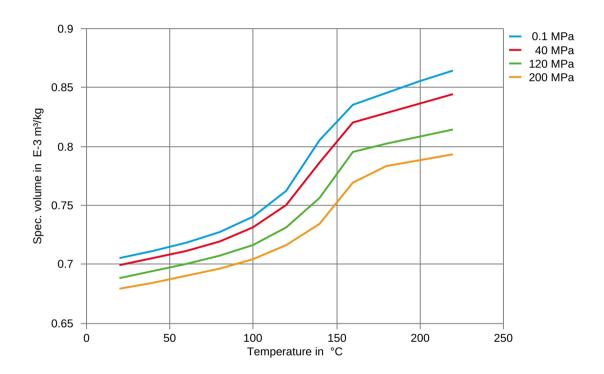


Printed: 2024-03-06 Page: 10 of 14



ACETAL RESIN

Specific volume-temperature (pvT)

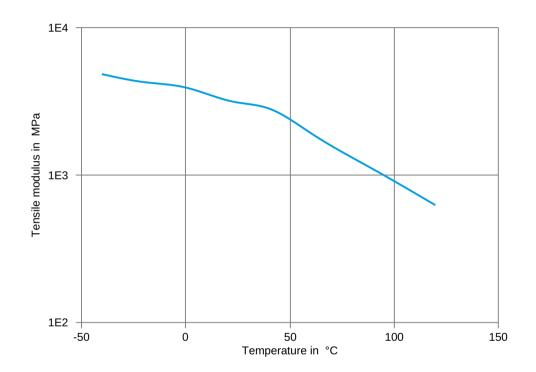


Printed: 2024-03-06 Page: 11 of 14



ACETAL RESIN

Tensile modulus-temperature



Printed: 2024-03-06 Page: 12 of 14



ACETAL RESIN

Chemical Media Resistance

Acids

- ✓ Acetic Acid (5% by mass), 23°C
- X Citric Acid solution (10% by mass), 23°C
- X Lactic Acid (10% by mass), 23°C
- X Hydrochloric Acid (36% by mass), 23°C
- X Nitric Acid (40% by mass), 23°C
- X Sulfuric Acid (38% by mass), 23°C
- X Sulfuric Acid (5% by mass), 23°C
- X Chromic Acid solution (40% by mass), 23°C

Bases

- X Sodium Hydroxide solution (35% by mass), 23°C
- X Sodium Hydroxide solution (1% by mass), 23°C
- X Ammonium Hydroxide solution (10% by mass), 23°C

Alcohols

- ✓ Isopropyl alcohol, 23°C
- ✓ Methanol, 23°C
- ✓ Ethanol, 23°C

Hydrocarbons

- ✓ n-Hexane, 23°C
- ✓ Toluene, 23°C
- ✓ iso-Octane, 23°C

Ketones

✓ Acetone, 23°C

Ethers

✓ Diethyl ether, 23°C

Mineral oils

- ✓ SAE 10W40 multigrade motor oil, 23°C
- X SAE 10W40 multigrade motor oil, 130°C
- X SAE 80/90 hypoid-gear oil, 130°C
- ✓ Insulating Oil, 23°C

Standard Fuels

- ✓ ISO 1817 Liquid 1 E5, 60°C
- ✓ ISO 1817 Liquid 2 M15E4, 60°C
- ✓ ISO 1817 Liquid 3 M3E7, 60°C
- ✓ ISO 1817 Liquid 4 M15, 60°C
- ✓ Standard fuel without alcohol (pref. ISO 1817 Liquid C), 23°C
- ✓ Standard fuel with alcohol (pref. ISO 1817 Liquid 4), 23°C
- ✓ Diesel fuel (pref. ISO 1817 Liquid F), 23°C
- X Diesel fuel (pref. ISO 1817 Liquid F), 90°C
- ➤ Diesel fuel (pref. ISO 1817 Liquid F), >90°C

Printed: 2024-03-06 Page: 13 of 14



ACETAL RESIN

X Diesel EN 590, 100°C

Salt solutions

- ✓ Sodium Chloride solution (10% by mass), 23°C
- X Sodium Hypochlorite solution (10% by mass), 23°C
- X Sodium Carbonate solution (20% by mass), 23°C
- X Sodium Carbonate solution (2% by mass), 23°C
- X Zinc Chloride solution (50% by mass), 23°C

Other

- ✓ Ethyl Acetate, 23°C
- X Hydrogen peroxide, 23°C
- X DOT No. 4 Brake fluid. 130°C
- X Ethylene Glycol (50% by mass) in water, 108°C
- √ 1% nonylphenoxy-polyethyleneoxy ethanol in water, 23°C
- ✓ 50% Oleic acid + 50% Olive Oil, 23°C
- ✓ Water, 23°C
- X Water, 90°C
- X Phenol solution (5% by mass), 23°C

Symbols used:

✓ possibly resistant

Defined as: Supplier has sufficient indication that contact with chemical can be potentially accepted under the intended use conditions and expected service life. Criteria for assessment have to be indicated (e.g. surface aspect, volume change, property change).

🗙 not recommended - see explanation

Defined as: Not recommended for general use. However, short-term exposure under certain restricted conditions could be acceptable (e.g. fast cleaning with thorough rinsing, spills, wiping, vapor exposure).

Printed: 2024-03-06 Page: 14 of 14

Delrin

The information set forth herein is furnished free of charge, is based on technical data that DuPont believes to be reliable, and represents typical values that fall within the normal range of properties. This information relates only to the specific material designated and may not be valid for such material used in combination with other materials or in other processes. It is intended for use by persons having technical skill, at their own discretion and risk. This information should not be used to establish specification limits nor used alone as the basis of design. Handling precaution information is given with the understanding that those using it will satisfy themselves that their particular conditions of use present no health or safety hazards and comply with applicable law. Since conditions of product use and disposal are outside our control, we make no warranties, express or implied, and assume no liability in connection with any use of this information. As with any product, evaluation under end-use conditions prior to specification is essential. Nothing herein is to be taken as a license to operate or a recommendation to infringe on natents.

CAUTION: Do not use DuPont materials in medical applications involving implantation in the human body or contact with internal body fluids or tissues unless the material has been provided from DuPont under a written contract or other acknowledgement that is consistent with the DuPont policy regarding medical applications and expressly acknowledges the contemplated use. For further information, please contact your Delrin representative.

DuPont's sole warranty is that our products will meet our standard sales specifications in effect at the time of shipment. Your exclusive remedy for breach of such warranty is limited to refund of purchase price or replacement of any product shown to be other than as warranted. TO THE FULLEST EXTENT PERMITTED BY APPLICABLE LAW, DUPONT SPECIFICALLY DISCLAIMS ANY OTHER EXPRESS OR IMPLIED WARRANTY OF FITNESS FOR A PARTICULAR PURPOSE, MERCHANTABILITY, OR NON-INFRINGEMENT. DUPONT DISCLAIMS LIABILITY FOR ANY SPECIAL, INCIDENTAL, OR CONSEQUENTIAL DAMAGES.

Delrin®, the DuPont Oval Logo, and all trademarks and service marks denoted with TM, SM or ® are owned by affiliates of DuPont de Nemours, Inc. unless otherwise noted. © 2023 Delrin. All rights reserved.